



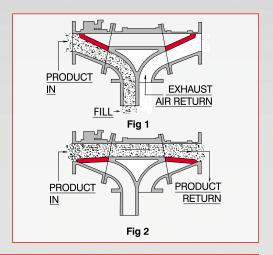


INTRODUCTION

The Weigh Valve is a natural development from the Rotolok series of Pneumatic Conveying Diverter Valves. It is primarily used in small bulk handling systems whereby a product is pneumatically conveyed to a hopper or bulk bin which is process weighed.

Initially the valve is positioned as Fig 1, showing the product being discharged into a bin whilst the air is exhausted. On the correct weight being designated the valve changes postion by means of the single cylinder to the position as per Fig 2.

In this case the correct weight has been established and the product is then either sent to alternative weigh stations or conveyed back to its holding hopper. The valve has the same important design feature of the well established pneumatic Conveying Diverter.



THE WEIGH VAIVE

The Rotolok Weigh Valve consists of a robust body manufactured in three sections split at flanges giving direct access to the internal sealing flaps.

By the special design cone transition, the sealing areas within the cones form a complete parabola and therefore an efficient internal seal can be maintained without resorting to ledges, increasing the conveying line pressure, the rubber wiper seals more effectively.

Internals are clean with no lodgement points and the transitional effects are gradual limiting turbulence and, therefore, pressure drop.

Choice of materials can cater for the majority of applications and by plating the body and internal components, semi-abrasive products can be handled.

Further demands of industry have led to the manufacture of two types of connections: flanged and spigotted.

FLANGED CONNECTIONS

Simple and robust, bolt on flanged ends drilled to match various international standards for bolted joints

SPIGOTTED CONNECTIONS

The spigotted ends are connected to pipework with 'Blo-line' type couplings, facilitating quick access in case of blockages. It also gives flexibility in pipe length accuracies and misalignment variation. Furthermore, the Rotolok spigotted ends are not of cast fixed length, but bolted on and fabricated of variable length. This enables the ends to be supplied to fit exactly to existing pipework.

IMPORTANT FEATURES

- Compact design
- Small divert angle
- Low pressure drop minimal transition effect
- Smooth internals no lodgement points
- Wide selection of materials
- High sealing efficiencies - with line pressure increasing effectiveness
- Dust tight enclosures to 20p.s.i.
- Simple access and maintenance
- One cylinder direct action operation.

SPECIFICATION

BODIES

Cast Iron, Cast Aluminium or Stainless Steel

FLAP VALVES AND SPINDLES

Mild Steel or Stainless

WIPER SEALS

Polyurethane or food quality rubber.

SHAFT SEAL

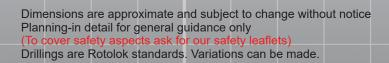
Rubber 'O' ring

ACTUATION

Air Cylinder complete with five-port two-way single solenoid spring

LIMIT SWITCHES

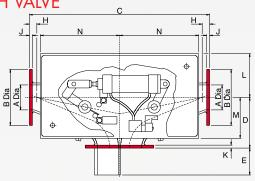
Positioned and actuated to indicate valve condition



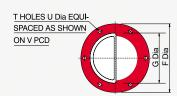




FLANGED WEIGH VALVE





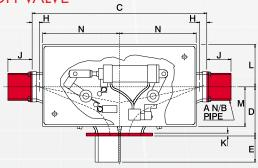


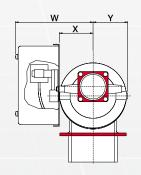
T HOLES U DIA EQUI-SPACED AS SHOWN ON V PCD 50mm AND 75mm VALVES ONLY

All dimensions are in millimetres

SIZ	Έ :	ØA	ØB	С	D	Е	ØF	ØG	Н	J	K	L	М	Ν	Р	R	S	T	U	٧	W	Χ	Υ
50)	50	152	428	143	90	180	110	20	10	10	245	141	196	4	18	114	4	13	145	193	91	90
75	5	76	191	550	172	100	220	160	20	12	12	276	155	250	4	18	146	6	13	190	214	112	110
10	0	102	229	736	207	110	280	215	30	12	12	179	167	323	4	18	178	6	13	250	270	142	146
12	5	127	254	876	251	120	320	237	30	14	10	199	177	348	8	18	210	8	12	290	317	162	160
15	0	160	280	964	290	150	360	290	35	16	16	216	196	423	8	18	235	8	18	324	339	182	180
20	0 2	204	343	1263	380	140	430	350	35	16	16	202	210	477	8	18	292	12	18	394	417	222	223

SPIGOTTED WEIGH VALVE



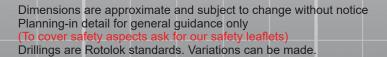




T HOLES U Dia EQUI-SPACED AS SHOWN ON V PCD 50mm AND 75mm VALVES ONLY

All dimensions are in millimetres

SIZE	ØA	С	D	Е	ØF	ØG	Н	J	K	L	М	Ν	T	U	٧	W	Χ	Υ
50	2''	428	143	90	180	110	20	102	10	245	141	196	4	13	145	193	91	90
75	3′′	550	1 <i>7</i> 2	100	220	160	20	102	12	276	155	250	6	13	190	214	112	110
100	4''	736	207	110	280	215	30	102	12	179	167	323	6	13	250	270	142	146
125	5′′	876	251	120	320	237	30	102	10	199	177	348	8	13	290	317	162	160
150	6′′	964	290	150	360	290	35	102	16	216	196	423	8	18	324	339	182	180







OTHER ROTOLOK PRODUCTS

As well as the Weigh Valves, Rotolok manufacture and supply a range of other products in Cast Iron for use in conveying systems.

These include, but are not limited to: Blo-line pipe coupling; Slide Gates with Pneumatic, Motorised or Manual operation; Rotary Valve; Dust Collector Valve; Roundhead Valve; Blowing Seals and various Diverter Valves.

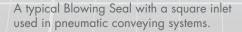
For more information, please visit our website or contact our sales team.

A Standard Rotary Valve that can be made to suit most applications with a variety of construction materials and rotors





A Cast Iron conveying diverter valve. Available with flanged or spigotted connections to fit existing conveying systems







A Standard Plug Diverter Valve. The valve has a rugged cast iron body and is suitable for abrasive or high pressure applications



www.ROTOLOK.co.uk